National Institutional Ranking Framework Ministry of Human Resource Development

Ministry of Human Resource Development Government of India Welcome to Data Capturing System: ENGINEERING

Submitted Institute Data for NIRF'2020'

Institute Name: East West Institute of Technology [IR-E-C-1356]

Sanctioned (Approved) Intake

Academic Year	2018-19	2017-18	2016-17	2015-16	2014-15	2013-14
UG [4 Years Program(s)]	900	900	900	900	-	-
PG [2 Year Program(s)]	288	288	-	-	-	-

Total Actual Student Strength (Program(s) Offered by Your Institution)

(All programs of all years)	No. of Male Students	No. of Female Students	Total Students	Within State (Including male & female)	Outside State (Including male & female)	Outside Country (Including male & female)	Economically Backward (Including male & female)	Socially Challenged (SC+ST+OBC Including male & female)	No. of students receiving full tuition fee reimbursement from the State and Central Government	No. of students receiving full tuition fee reimbursement from Institution Funds	No. of students receiving full tuition fee reimbursement from the Private Bodies	No. of students who are not receiving full tuition fee reimbursement
UG [4 Years Program(s)]	1653	1139	2792	2611	180	1	1675	837	0	0	0	2512
PG [2 Year Program(s)]	71	50	121	118	3	0	65	50	0	0	0	115

Placement & Higher Studies

UG [4 Years Program(s)]: Placement & higher studies for previous 3 years

Academic Year	No. of first year students intake in the year	No. of first year students admitted in the year	Academic Year	No. of students admitted through Lateral entry	Academic Year	No. of students graduating in minimum stipulated time	No. of students placed	Median salary of placed graduates(Amount in Rs.)	No. of students selected for Higher Studies
2013-14	780	768	2014-15	55	2016-17	785	215	320000(Three lakhs twenty thousand only)	5
2014-15	900	891	2015-16	161	2017-18	830	220	340000(Three lakhs four thousand only)	4
2015-16	900	877	2016-17	171	2018-19	780	202	350000(three lakhs five thousand only)	5

PG [2 Years Program(s)]: Placement & higher studies for previous 3 years

Academic Year	No. of first year students intake in the year	No. of first year students admitted in the year	Academic Year			Median salary of placed graduates(Amount in Rs.)	No. of students selected for Higher Studies
2015-16	408	137	2016-17	137	18	350000(Three lakhs Fifty thousand only)	0
2016-17	408	122	2017-18	116	25	400000(Four lakhs only)	0

National Institutional Ranking Framework Ministry of Education Government of India Welcome to Data Capturing System: OVERALL

Submitted Institute Data for NIRF'2021'

Institute Name: East West Institute of Technology [IR-O-C-1356]

Sanctioned (Approved) Intake

Academic Year	2019-20	2018-19	2017-18	2016-17	2015-16	2014-15
UG [4 Years Program(s)]	900	900	900	900	-	-
PG [2 Year Program(s)]	348	408	-	-	-	-

Total Actual Student Strength (Program(s) Offered by Your Institution)

(All programs of all years)	No. of Male Students	No. of Female Students	Total Students	Within State (Including male & female)	Outside State (Including male & female)	Outside Country (Including male & female)	Economically Backward (Including male & female)	Socially Challenged (SC+ST+OBC Including male & female)	No. of students receiving full tuition fee reimbursement from the State and Central Government	No. of students receiving full tuition fee reimbursement from Institution Funds	No. of students receiving full tuition fee reimbursement from the Private Bodies	No. of students who are not receiving full tuition fee reimbursement
UG [4 Years Program(s)]	1616	1052	2668	2462	206	0	1735	266	223	61	12	1705
PG [2 Year Program(s)]	163	146	309	309	0	0	190	25	12	2	2	199

Placement & Higher Studies

UG [4 Years Program(s)]: Placement & higher studies for previous 3 years

Academic Year	No. of first year students intake in the year	No. of first year students admitted in the year	Academic Year	No. of students admitted through Lateral entry	Academic Year	No. of students graduating in minimum stipulated time	No. of students placed	Median salary of placed graduates(Amount in Rs.)	No. of students selected for Higher Studies
2014-15	900	891	2015-16	161	2017-18	830	286	340000(Three Lakh Forty Thousand Only)	4
2015-16	900	877	2016-17	171	2018-19	780	294	320000(Three Lakh Twenty Thousand Only)	5
2016-17	900	792	2017-18	152	2019-20	741	251	358000(Three Lakh Fifty Eight Thousand Only)	12

PG [2 Years Program(s)]: Placement & higher studies for previous 3 years

	Academic Year	No. of first year students intake in the year	No. of first year students admitted in the year	Academic Year	No. of students graduating in minimum stipulated time	No. of students placed	Median salary of placed graduates(Amount in Rs.)	No. of students selected for Higher Studies
2	2016-17	408	109	2017-18	102	33	240000(Two Lakh Forty Thousand Only)	3 Activa

Principal & Director
East West Institute of Technology
Bengaluru - 560 091

National Institutional Ranking Framework Ministry of Education Government of India Welcome to Data Capturing System: OVERALL

Submitted Institute Data for NIRF'2022'

Institute Name: East West Institute of Technology [IR-E-C-1356]

Sanctioned (Approved) Intake

Academic Year	2020-21	2019-20	2018-19	2017-18	2016-17	2015-16
UG [4 Years Program(s)]	900	900	900	900	-	-
PG [2 Year Program(s)]	276	276	-	-	-	-

Total Actual Student Strength (Program(s) Offered by Your Institution)

(All programs of all years)	No. of Male Students	No. of Female Students	Total Students	Within State (Including male & female)	Outside State (Including male & female)	Outside Country (Including male & female)	Economically Backward (Including male & female)	Socially Challenged (SC+ST+OBC Including male & female)	No. of students receiving full tuition fee reimbursement from the State and Central Government	No. of students receiving full tuition fee reimbursement from Institution Funds	No. of students receiving full tuition fee reimbursement from the Private Bodies	No. of students who are not receiving full tuition fee reimbursement
UG [4 Years Program(s)]	1367	1014	2381	2211	78	92	441	1870	761	0	0	1550
PG [2 Year Program(s)]	104	113	168	213	04	0	165	26	84	03	0	0

Placement & Higher Studies

UG [4 Years Program(s)]: Placement & higher studies for previous 3 years

Academic Year	No. of first year students intake in the year	No. of first year students admitted in the year	Academic Year	No. of students admitted through Lateral entry	Academic Year	No. of students graduating in minimum stipulated time	No. of students placed	Median salary of placed graduates(Amount in Rs.)	No. of students selected for Higher Studies
2015-16	900	877	2016-17	171	2018-19	918	318	300000(Three Lakh)	26
2016-17	900	792	2017-18	152	2019-20	914	371	350000(Three Lakh Fifty Thousand)	25
2017-18	900	771	2018-19	168	2020-21	891	323	350000(Three Lakh Fifty Thousand)	22

PG [2 Years Program(s)]: Placement & higher studies for previous 3 years

Academic Year	No. of first year students intake in the year	No. of first year students admitted in the year	Academic Year	No. of students graduating in minimum stipulated time	No. of students placed	Median salary of placed graduates(Amount in Rs.)	No. of students selected for Higher Studies
2017-18	288	110	2018-19	99	33	500000(Five Lakh)	0
2018-19	288	143	2019-20	136	45	500000(Five Lakh)	 Activat
2019-20	276	170	2020-21	157	54	500000(Five Lakh)	O Go to Set

Principal & Director
East West Institute of Technology
Bengaluru - 560 091.

National Institutional Ranking Framework Ministry of Education Government of India Welcome to Data Capturing System: OVERALL

Submitted Institute Data for NIRF'2023'

Institute Name: East West Institute of Technology [IR-O-C-1356]

Sanctioned (Approved) Intake

Academic Year	2021-22	2020-21	2019-20	2018-19	2017-18	2016-17	
UG [4 Years Program(s)]	900	900	900	900	-	-	
PG [2 Year Program(s)]	276	276	-	-	-	-	

Total Actual Student Strength (Program(s) Offered by Your Institution)

(All programs of all years)	No. of Male Students	No. of Female Students	Total Students	Within State (Including male & female)	Outside State (Including male & female)	Outside Country (Including male & female)	Economically Backward (Including male & female)	Socially Challenged (SC+ST+OBC Including male & female)	No. of students receiving full tuition fee reimbursement from the State and Central Government	No. of students receiving full tuition fee reimbursement from Institution Funds	No. of students receiving full tuition fee reimbursement from the Private Bodies	No. of students who are not receiving full tuition fee reimbursement
UG [4 Years Program(s)]	1307	983	2290	2117	143	30	174	1762	291	0	0	1645
PG [2 Year Program(s)]	370	293	663	663	0	0	44	375	22	0	0	397

Placement & Higher Studies

UG [4 Years Program(s)]: Placement & higher studies for previous 3 years

Academic Year	No. of first year students intake in the year	No. of first year students admitted in the year	Academic Year	No. of students admitted through Lateral entry	Academic Year	No. of students graduating in minimum stipulated time	No. of students placed	Median salary of placed graduates(Amount in Rs.)	No. of students selected for Higher Studies
2016-17	900	792	2017-18	152	2019-20	941	471	350000(Three Lakh Fifty Thousand Rupees Onlyl)	12
2017-18	900	771	2018-19	168	2020-21	891	387	350000(Three Lakh Fifty Thousand Rupees Only)	8
2018-19	900	668	2019-20	164	2021-22	798	251	400000(Four Lakh Rupees Only)	9

PG [2 Years Program(s)]: Placement & higher studies for previous 3 years

Academic Year	No. of first year students intake in the year	No. of first year students admitted in the year	Academic Year	No. of students graduating in minimum stipulated time	No. of students placed	Median salary of placed graduates(Amount in Rs.)	No. of students selected for Higher Studies
2018-19	276	143	2019-20	49	12	500000(Five Lakh Rupees Only)	• Activa
2019-20	156	170	2020-21	157	46	500000(Five Lakh Rupees Only)	O Go to St







राष्ट्रीय मूल्यांकन एवं प्रत्यायन परिषद

विश्वविद्यालय अनुदान आयोग का स्वायत्त संस्थान

NATIONAL ASSESSMENT AND ACCREDITATION COUNCIL

An Autonomous Institution of the University Grants Commission

Gertificate of Accreditation

The Executive Committee of the National Assessment and Accreditation Council on the recommendation of the duly appointed Peer Jeam is pleased to declare the East West Institute of Jechnology Vishwaneedam, Bengaluru, affiliated to Visvesvaraya Jechnological University, Karnataka as

with CSPA of 2.77 on seven point scale

at B⁺⁺ grade

valid up to May 01, 2022

Accredited

Date: May 02, 2017









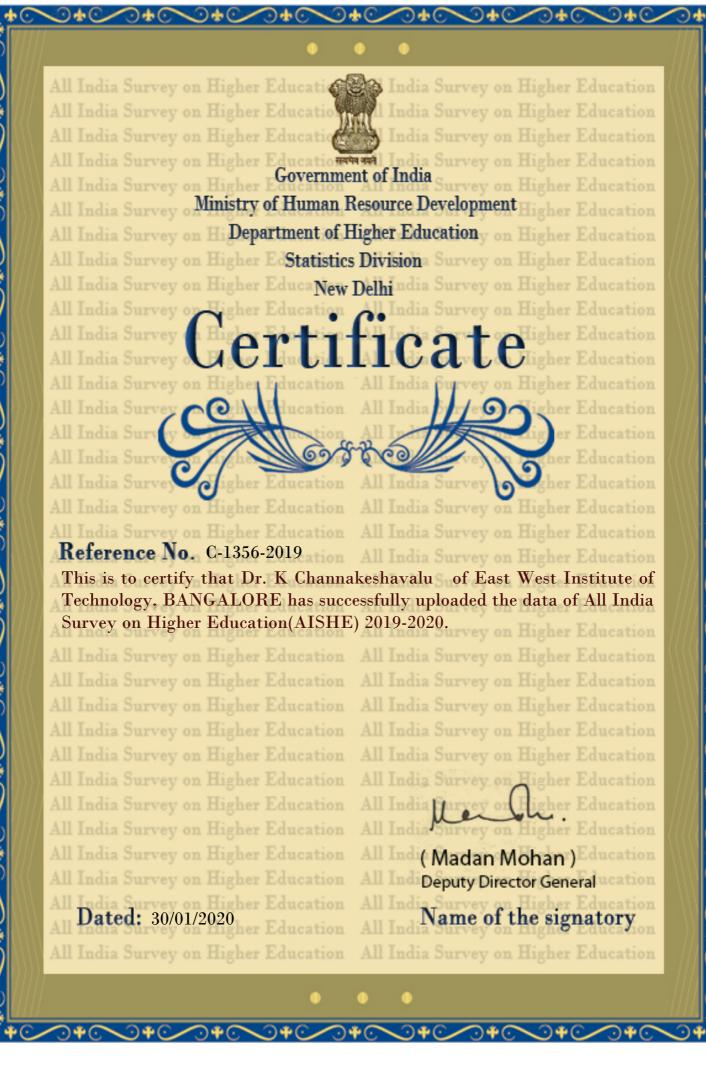


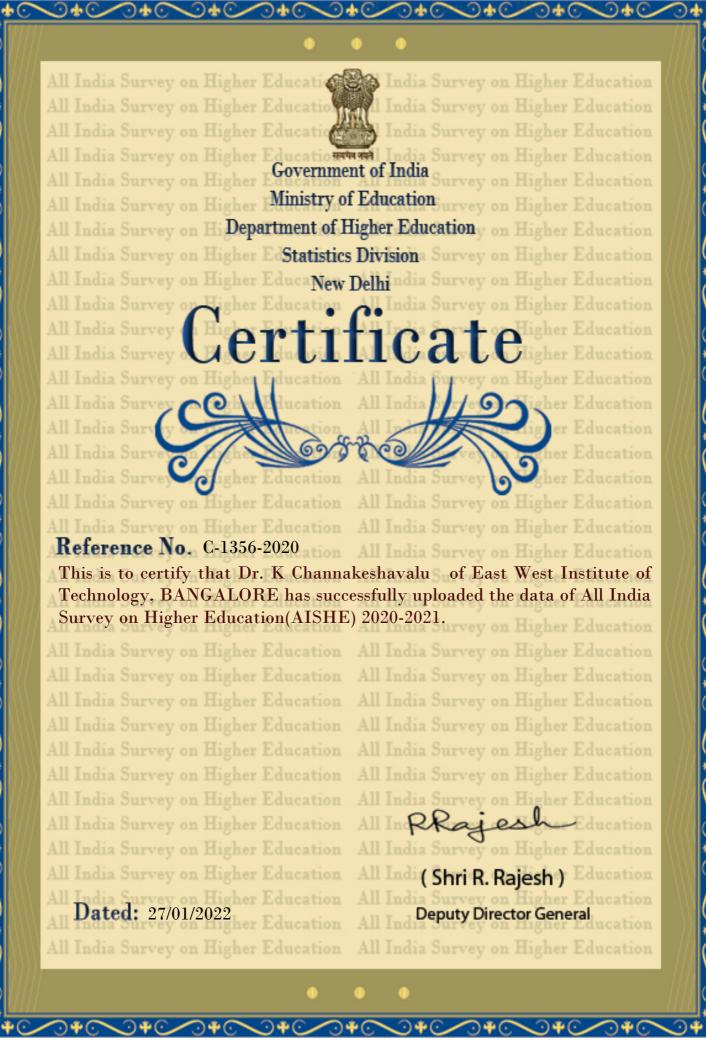


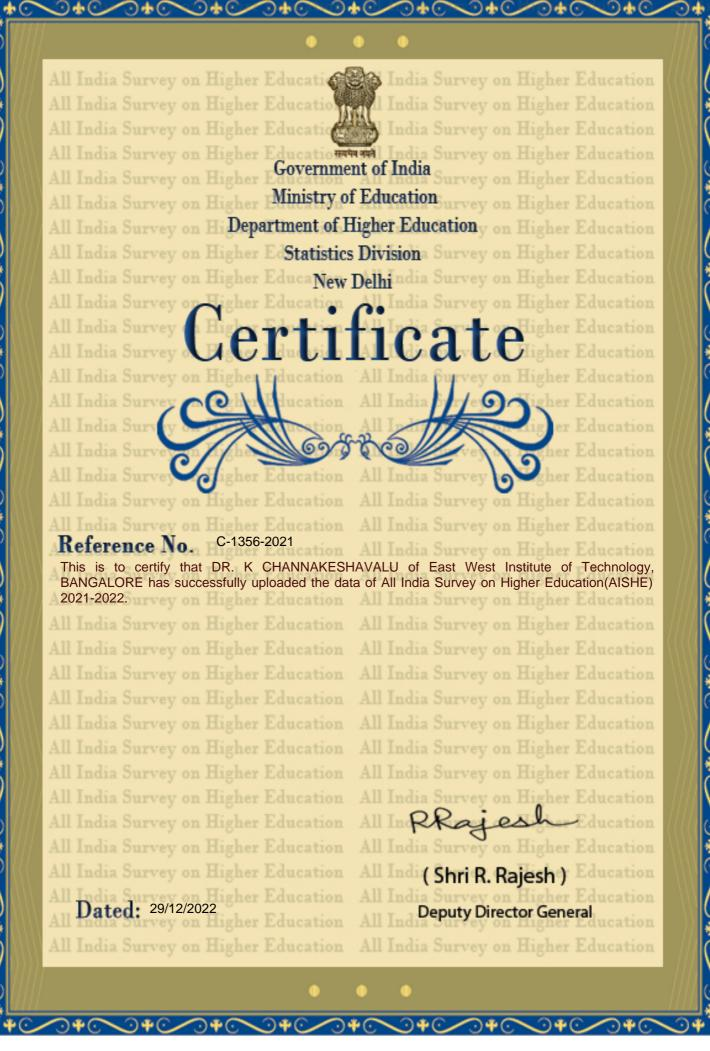

























CERTIFICATE

This is to certify that

East West Institute of Technology,, Bengaluru Urban

has established Institution Innovation Council(IIC) as per the norms of Innovation Cell, Ministry of Education, Govt. of India during IIC Calendar year 2020-21

Prof.Anil D.Sahasrabudhe

Chairman, AICTE

Dr. Abhay Jere CIO, MHRD,

Innovation Cell

Date: 31-03-2021 Certificate No: 5162











CERTIFICATE

Institution's Innovation Council (IIC) established at

East West Institute of Technology,, Bengaluru Urban

had undertaken various activities prescribed by Innovation Cell, Ministry of Education, Govt. of India to promote Innovation and Start-up in campus during the IIC calendar year 2020-21.

SADelvino

Prof. Anil D.Sahasrabudhe

Chairman AICTE Abhay Tere

Dr. Abhay Jere Chief Innovation Officer MOE, Innovation Cell Mr. Dipan Sahu

Assistant Innovation Director MOE, Innovation Cell

Issued On: 2022-01-03

Certificate No: 5162











CERTIFICATE

Institution's Innovation Council (IIC) established at

East West Institute of Technology,, Bengaluru Urban

had undertaken various activities prescribed by Innovation Cell, Ministry of Education, Govt. of India to promote Innovation and Start-up in campus during the IIC calendar year 2021-22.

Abhay Tere

Dr. Abhay Jere Chief Innovation Officer MOE, Innovation Cell Mr. Dipan Sahu

Assistant Innovation Director MOE, Innovation Cell

Certificate No: 5162

Issued On: 2022-11-17